M4 M8 & M4-3A

LED RGBW Controller















Parameter: RGBW Receiver:

• Model: M4-3A

• Power Input: 12~24V DC

• Max Current Load: 3Ax4CH Max 12A

• Max Output Power: (0~36...72W)x4CH

• Working Temp.: -30°C~55°C

• Dimensions: L125xW33xH20(mm)

• Weight(N.W.): 60g



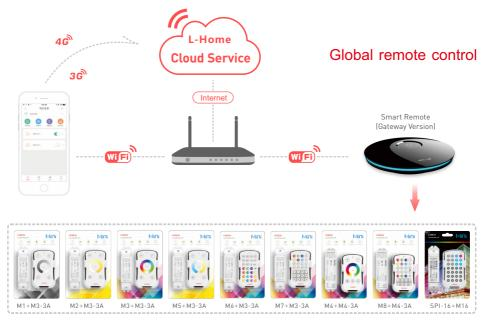
RGBW Remote:

- Model: M4/M8
- Working Voltage: 3V (battery CR2032)
- · Working Frequency: 433.92MHz
- Remote Distance: 40m~50m
- Working Temp.: -30°C~55°C
- Remote Dimensions: L104xW58xH9(mm)
- Remote Weight(N.W.): 42g



Wall-mounted

System Diagram:



Package

Blister package

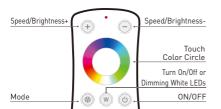


Individual package





Operating Instruction for Remote:



Ма

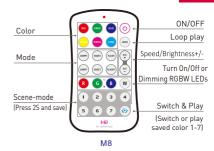
M4

M4 Changing Mode Table

No.	Mode	No.	Mode
1	Static Red	7	Static White
2	Static Green	8	RGB Skipping
3	Static Blue	9	7 Colors Skipping
4	Static Yellow	10	RGB Color Smooth
5	Static Purple	11	Full-color Smooth
6	Static Cyan	12	Static Black







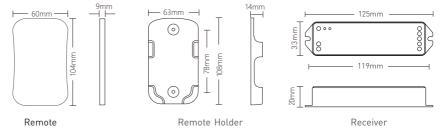
The Learning ID Method:

Remote has been matched to the receiver before leave factory, if deleted accidentally, you can learn ID as follow.

Learning ID: Short Press "ID learning button" on the M4-3A receiver, the running light is on, then press any key on M4/M8 remote, the running light flashes several times, activated.

Canceling ID: Press "ID learning button" on the M4-3A receiver for 5 seconds.

Dimensions



Operating Instruction for Receiver:



Wiring Diagram:

